

Hebei University of Technology Template of Dissertation/Thesis for International Students


School of International Education Graduate School




Writing Format

- Font size for all the chapter titles, including the abstract, list of figures, list of tables, references, achievements and acknowledgements is 18, with one row spacing before and after the chapter title.
- Titles such as 1.1 should be size 16. Before and after this title paragraph there should be 12 pounds.
- Titles such as 1.1.1 should be size 14 bold, and line space 1.25 times. Before and after this title paragraph there should be 6 pounds.
- Titles such as 1.1.1.1 should be size 12, and line space 1.25 times. Before and after this title paragraph there should be 6 pounds.
- All contents besides title should be size 12, with line space 1.25 times .
- There should be two characters between every serial number and the title, including tables and figures.

Cover





For PhD

For Master

Contents

• For the table of contents, it should indent 4 characters for each level of title. Also, there should be 2 characters between the serial number and the title content, e.g.

Also, it needs to be emphasized that table of contents start with "Chapter 1 Introduction". Things such as abstract and list of figures can't be listed.

The page number should be like what is shown on the right side.

Table of Contents.

↓ Chapter 1	Introduction	
	kground and Significance rent Research Status of Energy Problems in Wireless Sensor Networks (V	1-+' VSN)
1.2.1	5, 5	5-+
1.2.2	Wireless Charging Technology	6-*'
1.2.4	Challenges Concerning WET	-9 -₊
1.3.1		10-*
1.3.2	Research Topics in WRSN	+11-+

List of Figures (Tables; Abbreviations)

For the list of figures, the content should be in font size 12, Times New Roman and line spacing of 1.25 times. The serial number the first figure of the first chapter should be "Figure 1.1", and between the serial number and the title content, there should be 2 characters.

Change to Figure 1.1

List of Figures Figure 1-3 (a) Open-loop DC-DC buck power converter supplying CVL, (b) vo - io characteristics curve of the CVL Figure 1-4 (a) Open-loop DC-DC buck power converter supplying CPL, (b) vo - io characteristics curve Figure 1-5 (a) Open-loop DC-DC buck power converter supplying parallel-connected loads (CVL and CPL), (b) vo - io characteristic curve of the equivalent loads (CVL and CPL), where vo and Io: are the equilibrium point of the output voltage and current respectively when the CVL=CPL...... 7 -Figure 1-6 Open-loop DC-DC buck power converter feeding a CPL with E = 1500 V, $C = 1000 \mu$ F, $L = 10 \text{ mH}, V = 750 \text{ V}, \text{ PCPL} = 14.14 \text{ kW}, \text{ and } \mu = 0.5$ Figure 1-7 Root locus of the output voltage-to-input voltage transfer function when the load is (a) resistive Figure 1-8 Bode diagram of transfer functions G1(s) and G2(s)......-10-

Figure 1-9 Dynamic behavior of the (a) canacitor voltage (b) inductor current and (c) the phase portrait of

List of Figures (Tables; Abbreviations)

Figure 1.1	QoS Data Sequence
Figure 1.2	Nikola Tesla with his Wardenclyffe power station in New York
Figure 1.3	Applications of Wireless Power Transfer (WPT)
Figure 2.1	Flow Chart of Energy Conserving Machine
Figure 2.2	Regular 2-dimensional
Figure 2.3	Irregular 2-dimensional
Figure 2.4	Congestion Architecture
Figure 3.1	An image of Repewable Wireless Sensor Network with a Wireless
Portable De	evice
Eigure 3.2	Weighted Grid Clustering Routing Flow
Figure 3.3	Roles of ensemoder in me Clust red Environment
Figure 3	Ran .om - Der .oye . Node in VS
Figure .5	Stortest ath Measurement
Figure 3.6	Grid Clustering Routing
Figure 3.7	Data Sending Rate of the Network
Figure 3.8	Arrival Time of WPCD
Figure 3.9	Time Requires to Recharge the Specific Node

			?	×
謎和间距(1)	换行和分页(P) 中文版式(出)		
规				
对齐方式(G):	两端对齐	~		
大纲级别(<u>O</u>):	正文文本	▶ □ 默认情况下折叠	(E)	
进				
左侧(L):	-	特殊格式(S):	宿进值	<u>()</u> :
右侧(<u>R</u>):	0字符 ţ	悬挂缩进	~	
🗌 对称缩进([<u>M</u>)			
如果定义了	7文档网格,则	自动调整右缩进(D)		
距				
段前(<u>B</u>):	0行 🛟	行距(<u>N</u>):	设置值	(<u>A</u>):
	0行	多倍行距	~ 1.25	
段后(E):	histord			
段后(E): □ 在相同样式	代的段落间不添加	加空格(C)		
	hipsed	and the second state of the second second		
	(1) 成本 (1) (1) (1) (1) (1) (1) (1) (1) (1) (1)	and the second state of the second second		

确定

设为默认值(D)

取消

制表位(T)

	Figure 2.2 Regular 2-dimensional
	Figure 2.3 Irregular 2-dimensional
	Figure 2.4 Congestion Architecture
/	Figure 3.1 An image of Renewable Wireless Sensor Network with a Wireless
	Portable Device
	Figure 3.2 Weighted Grid Clustering Routing Flow
	Figure 3.3 Roles of sensor nodes in the Clustered Environment
	Figure 3.4 Randomly Deployed Node in WSN
	Figure 3.5 Shortest Path Measurement

List of Tables

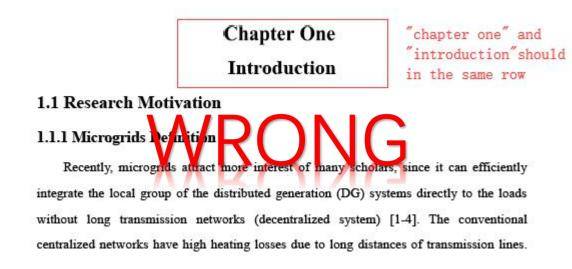
Table 1.1	Functionality of a sensor node	3⊷
Table 1.2	Types of wireless sensor nodes	3₊≀
Table 1.3	A comparative analysis of WPT technologies	. 12+
Table 3.1	Notations for the entire network model	. 34+
Table 3.2	Functionality of a sensor node	. 36₊≀
Table 3.3	Building of Hop Tree algorithm	. 41+
Table 3.4	Selection of Cluster Head algorithm	. 42*'
Table 3.5	Multi-hop Routing and Hop Tree Update algorithm	. 43+
Table 3.6	Simulation Parameters	. 44₽
Table 3.7	Each Node Performance	. 46⊷
Table 3.8	Each Node Performance	. 52₽
Table 4.1	Notations for Network Model	. 56+
Table 4.2	Recharging the Sensor Node algorithm	. 58₊≀
Table 4.3	Utilization of First ACK algorithm	. 62₽

Sample

÷ WSN Wireless Sensor Network+ Wireless Power Transfer+ WPT Wireless Charging Vehicle+ WCV TSP Travelling Salesman Problem+ ESync Energy Synchronization + GR-Protocol Geometric Routing Protocol+ Renewable Wireless Sensor Network+ RWSN BS Base Station+ Rest Station+ RS WPCD Wireless Portable Charging Device Emax Maximum Energy of each Node₽ Minimum Energy of each Node+ Emin ACK Acknowledgment +

List of Abbreviations.

Chapter title



For titles of each chapter, the serial number and the chapter title should be in the same row, and between the serial number and the title, there are two characters.

It should be "Chapter 1" instead of "Chapter One".

Paragraph and key words

• Before each paragraph there need to be 4 characters, for the main body of the dissertation/ thesis, including abstract, acknowledgements and the paragraph of "Key words".

charging device.«

decomposes the charging planning problem into different charging parameters and on-demand WRSN is mainly used to analyze the charging path and working state of the WCD. The current work derive a unique shortest path based algorithm is used to determine the global optimal charging path, and an on-demand charging planning scheme is obtained to maximize the vacation time of the WCD. Additionally, to verify the current work conducted extensive simulation experiments to evaluate the performance of the proposed approach by taking into consideration numerous network scenarios. The numerical results of the proposed technique are reported and compared with the benchmark algorithm, namely, grid clustering. The results of extensive simulation demonstrate that proposed augmented approach outperforms the novel grid clustering algorithm regarding charging efficiency.*

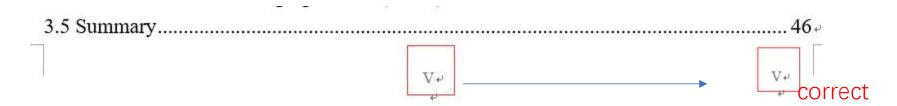
(3) Moreover, for on-demand based charging planning for WRSN, the present study

KEYWORDS: Wireless rechargeable senser network; Windess energy transfer; clustering; swarm intelligence; energy minimization; network lifetime.


The correct format of "key words" is "Key words". And there shouldn't be any space between the content of abstract and "Key words".

Page Number

• Page number, before the main body of the dissertation/ thesis, including the abstract, contents, list of figures and list of tables, should be capitalized roman letters, in the outside of each page

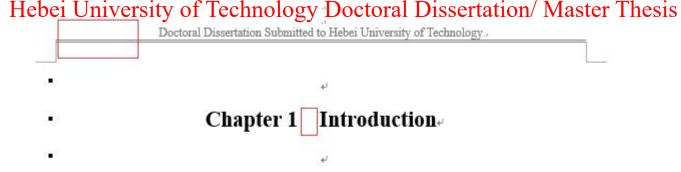


And for the main body, staring from "Chapter 1 Introduction", the page number should be in Arabic numerals with two dashes before and after the number, put them on the outside of each page as well.



Headers

There should be double lines on the header. The header of dissertation/ thesis should start from the main body. In odd pages it should be "Hebei University of Technology **Doctoral Dissertation/ Master** Thesis", and in even pages it should be the title of dissertation/ thesis.



•1.1 Background and Significance+

Wireless sensor network (WSN) is of the utmost importance in computer networking for the searching area and in information assortment. WSN finds its application in several areas, including monitoring and data storage^[1]. Due to rapid urbanization, the span of the applications of WSN has been increasing enormously. WSN has numerous sensors which are communicated via sending data from one sensor to another sensor in a wide area via packets^[2]. WSN is ubiquitously used in various fields such as military surveillance^[3], the health care industry^[4], and other industries^[5]. The emergence of 3rd millennium industry makes it interesting to research WSN However, there are still several challenges that need to be addressed in order to augment the development of WSN applications such as power management, security, and communication protocols. By addressing these issues, the application of WSN can be helpful in numerous fields like predictive maintenance, high-

Figures

Ψ

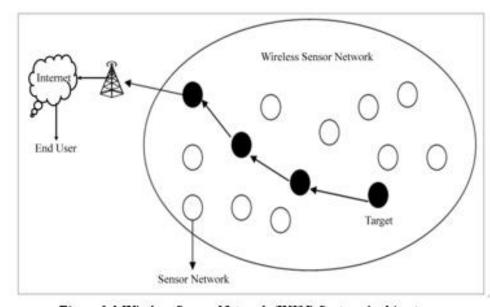
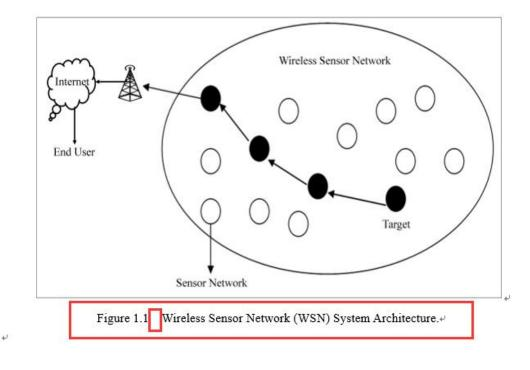
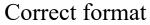


Figure 1.1 Wireless Sensor Network (WSN) System Architecture.

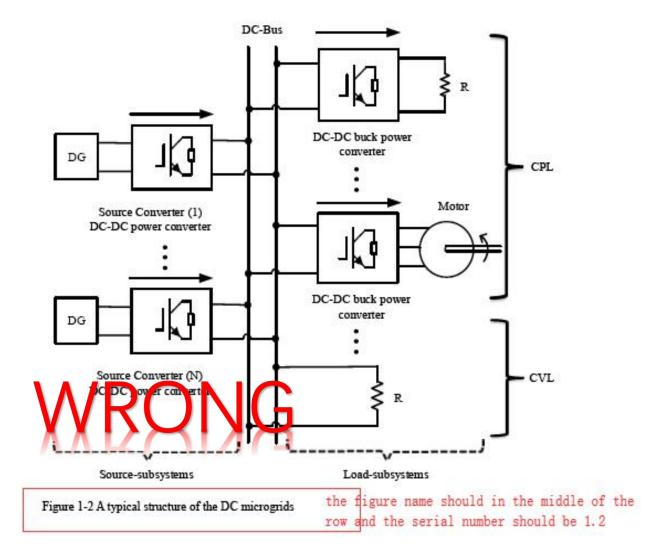
.

Wrong: There should be two key spaces between "1.1" and "Wireless". Also, for the title line, it needs 6 pounds after paragraph.

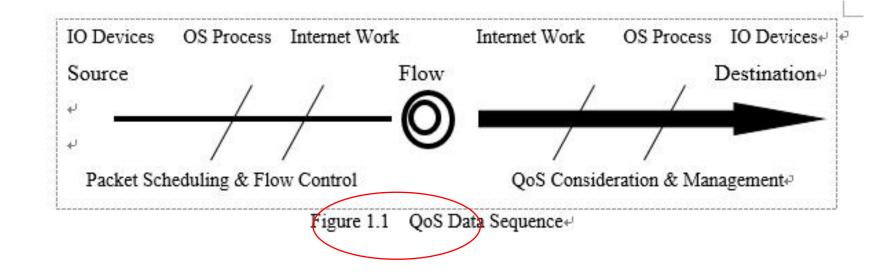




The figure name should in the middle of the row and serial number should be 1.2, the font size of the title is 10.5 and for the row of title, it needs 6 pounds after paragraph.



Sample



Three-lines table

Description @	φ	Nominal Values @	
DC Bus Voltage	ę	$V_{dc} = 750 \mathrm{V}_{e}$	
Desired reference Voltage	ę	$V_{pv}^* = 370 \mathrm{V}_{\odot}$,
Input Capacitance.	Ą	$C_{pv} = 100 \ \mu F_{\varphi}$	
Inductance.	Ą	$L = 2 m H_{\phi}$	
Load resistance.	Ą	$R_o = 50 \Omega_{e^0}$	
CPL power	Ş	$P_{CPL} = 14.44 \ kW_{*}$	
			- į

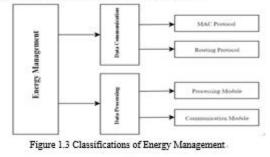
11

This is the correct format of a table. There should be three-lines table, with the upper and under 1.5 pounds thickness and the middle line should be 1 pound thickness, the contents of the table should be in the font size of 10.5

Examples of Problems

• 1.2.1. Energy Management

Energy management means are mainly based on node data processing technology and data transmission technology. The key part of data processing technology is to solve the energy consumption problem of processors, but most of the energy in the network is consumed in the process of data transmission [31]. Therefore, the design of communication protocol is an important means of energy management. Moreover, energy management methods, the main research directions are shown in Figure 1.3.

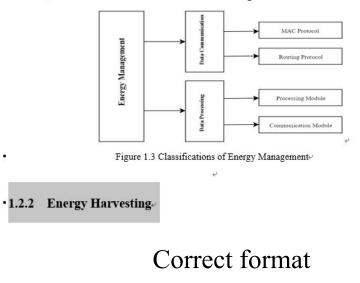


1.2.2. Energy Harvesting[↓]

Wrong: there should not be any colon after the serial number; and for each title like 1.2.1, the font size is 14 pounds with line space 1.25 times. Before and after this title paragraph there should be 6 pounds.

-1.2.1 Energy Management

Energy management means are mainly based on node data processing technology and data transmission technology. The key part of data processing technology is to solve the energy consumption problem of processors, but most of the energy in the network is consumed in the process of data transmission^[31]. Therefore, the design of communication protocol is an important means of energy management. Moreover, energy management methods, the main research directions are shown in Figure 1.3.4



Examples of Problems

• Please pay attention to font sizes of different level of titles, e.g.

This scheme has practically limited the capacity of the MC, in an attempt to minimize the MC usage overhead and maintain the effective energy level of the network node by using the minimum number of chargers. However, the current research is to convert to the classic DVRP problem, and the computational complexity is large, which is only suitable for the ideal scenario where the network energy consumption is fixed and unified.⁴

■ 2.5 Integrals of WRSN+

The wireless rechargeable sensor network (WRSN) based on the characteristics of traditional wireless sensor network (WSN), which utilizes wireless energy transfer (WET) technology to improve the shortcomings of conventional wireless sensor networks.

(1) Merest Perpetuation Outlay

The size of title 2.5 is 12 pounds, but we require 16 pounds.

1) Book+

[serial number] Author's last name, given name. Title[M]. version. Place of publication: Publisher, Publication year: page number+¹

 Peebles P Z, Jr. Probability, random variable, and random signal principles[M]. 4th ed. New York: McGraw Hill, 2001: 20-22.

2) Journal article

[serial number] Author's last name, given name. article title[J]. Journal title. Publication year, volume number, (Issue/Issue number): page number+^j

e.g.:+/

11

[2] Jassby D, Chae S R, Hendren Z, et al. Membrane filtration of fullerene nanoparticle suspensions: effects of derivatization, pressure, electrolyte species and concentration[J]. Journal of Colloid and Interface Science, 2010, 346(2): 296-302.

3) Proceedings+

[serial number] Author's last name, given name. article title[C]//. Editor's last name, given name. Title of proceedings. Place of publication: Publisher, Publication year: page number*

e.g.:+

[3] Babu B V, Nagar A K. VBA in computer[C]//. Proceedings of the Second International Conference on Soft Computing for Problem Solving, New Delhi: Springer, 2014...

0.0

4) Report^µ

[serial number] [Author's last name, given name, title of report[R]. Place of publication: Publisher, Publication year: page number⁴

e.g.↔

 [4] World Health Organization . Factors regulating the immune response: report of WHO Scientific Group[R] . Geneva:WHO,1970 . .

5) Dissertation +

[serial number] Author's last name, given name. title of dissertation[D]. Place of store: Keeper, year: page number*

e.g.↔

[5] Calms R B. Infrared spectroscopic studies on solid oxygen[D]. Berkeley: Univ. of California, 1965+

4

6) Patents+

[serial number] Applicant or owner's last name, given name. title of patent: patent number[P]. date of announcement or publish.

e.g.↔

[6] Tachibana R, Shimizu S. Electronic watermarking method and system: US6915001[P]. 2005-07-05+

7) Standard∉

[serial number] Standard number, Standard title[S]. +

e.g.₊

- [7] Information and documentation-the Dublin core metadata element act, ISO 15836:2009[S]^{4/}
- 4

8) Electronic literature

[serial number] Author's last name, given name. article title[type/identification of electronic literature]. (date of publish or renew) [date of quote]. Source of electronic literature*

Type: DB for database, CP for computer programs, EB for electronic bulletine¹ Identification: MT for magnetic tape, DK for magnetic disk, CD for disk, OL for online network.⁴

e.g.↔

 Dublin core metadata element set: version 1.1[EB/OL]. (2012-06-14)[2014-06-11]. http://dublincore.org/documents/dccs/.+/

٠

9) Newspapers↔

[serial number] Author's last name, given name. article title[Z]. Title of newspaper, date of publish(edition)+

4

10) others⊬

[serial number] Author's last name, given name. article title[Z]. place of publish, publisher, year of publishe

ų,

For references, the title is in the same format as the other chapter titles. There should be 2 characters between the serial numbers and the reference. The content of the references should in font size of 10.5. You should list at most three authors, and the others use et.al instead. The format of author name is: surname before given name.

References-

- M. Yazdanian and A. Mehrizi-Sani, "Distributed Control Techniques in Microgrids," IEEE Transactions on Smart Grid, vol. 5, pp. 2901-2909, 2014...
- [2] A. Ipakchi and F. Albuyeh, "Grid of the future," IEEE Power and Energy Magazine, vol. 7, pp. 52-62, 2009...
- [3] P. Basak, S. Chowdhury, S. Halder nee Dey, and S. P. Chowdhury, "A literature review on integration of distributed energy resources in the perspective of control, protection and stability of microgrid," *Renewable and Sustainable Energy Reviews*, vol. 16, pp. 5545-5556, 2012/10/01/ 2012...
- [4] S. Parhizi, H. Lotfi, A. Khodaei, and S. Bahramirad, "State of the Art in Research on Microgrids: A Review," IEEE Access, vol. 3, pp. 890-925, 2015.
- R. H. Lasseter, "MicroGrids," in 2002 IEEE Power Engineering Society Winter Meeting. Conference Proceedings (Cat. No.02CH37309), 2002, pp. 305-308 vol.1..
- [6] H. Nikos, "The Microgrids Concept," in Microgrids: Architectures and Control, ed: IEEE, 2014, p. 1...
- [7] Y. Ito, Y. Zhongqing, and H. Akagi, "DC microgrid based distribution power generation system," in The 4th International Power Electronics and Motion Control Conference, 2004. IPEMC 2004., 2004, pp. 1740-1745 Vol.3.
- [8] T. Dragičević, X. Lu, J. C. Vasquez, and J. M. Guerrero, "DC Microgrids—Part I: A Review of Control Strategies and Stabilization Techniques," *IEEE Transactions on Power Electronics*, vol. 31, pp. 4876-4891, 2016.
- [9] L. Meng, Q. Shafiee, G. F. Trecate, H. Karimi, D. Fulwani, X. Lu, et al., "Review on Control of DC Microgrids and Multiple Microgrid Clusters," *IEEE Journal of Emerging and Selected Topics in Power Electronics*, vol. 5, pp. 928-948, 2017.
- [10] F. Nejabatkhah and Y. W. Li, "Overview of Power Management Strategies of Hybrid AC/DC Microgrid," *IEEE Transactions on Power Electronics*, vol. 30, pp. 7072-7089, 2015.
- [11] S. K. Sahoo, A. K. Sinha, and N. K. Kishore, "Control Techniques in AC, DC, and Hybrid AC-DC Microgrid: A Review," *IEEE Journal of Emerging and Selected Topics in Power Electronics*, vol. 6, pp. 738-759, 2018.
- [12] L. E. Zubieta, "Are Microgrids the Future of Energy?: DC Microgrids from Concept to Demonstration to Deployment," *IEEE Electrification Magazine*, vol. 4, pp. 37-44, 2016...

参考文献

- Song X Y, Zhang Z X, Lu N D, et al. Crystal structures and magnetic performance of nanocrystalline Sm-Co compounds[J]. Frontiers of Materials Science, 2012, 6(3): 207-215.
- [2] Buschow K H J, Naastepad P A, Westendorp F F. Preparation of SmCo₅ permanent magnets[J]. Journal of Applied Physics, 1969, 40(10): 4029-4032.
- [3] Ma Q, Yue M, Xu X C, et al. Effect of phase composition on crystal texture formation in hot deformed nanocrystalline SmCo₅ magnets[J]. AIP Advances, 2018, 8(5): 056214.
- [4] Strnat K, Hoffer G, Olson J, et al. A Family of New cobalt-base permanent magnet materials[J]. Journal of Applied Physics, 1967, 38(3): 1001-1002.
- [5] Xue Z Q, Guo Y Q. Correlation between valence electronic structure and magnetic properties in RCo₅ (R = rare earth) intermetallic compound[J]. Chinese Physics B, 2016, 25(6): 063101.
- [6] 张昌文, 李华, 董建敏, 等. 化合物 SmCo₅的电子结构、自旋和轨道磁矩及其交换作用分析[J]. 物理学报, 2005, 54(4): 1814-1820.
- [7] Téllez-Blanco J C, Grössinger R, Sato Turtelli R. Structure and magnetic properties of SmCo_{5-x}Cu_x alloys[J]. Journal of Alloys and Compounds, 1998, 281(1): 1-5.
- [8] Zhang Y, Gabay A, Wang Y S, et al. Microstructure, microchemistry, and coercivity in Sm-Co-Cu and Pr-Co-Cu 1:5 alloys[J]. Journal of Magnetism and Magnetic Materials, 2004, 272-276: E1899-E1900.
- [9] Suresh K, Gopalan R, Singh A K, et al. Coercivity of Sm(Co_{0.9}Cu_{0.1})_{4.8} melt-spun ribbons[J]. Journal of Alloys and Compounds, 2007, 436(1-2): 358-363.
- [10]] Cui W B, Ma L, Sepehri-Amin H, et al. The influence of grain morphology and easy axis orientation on the coercivity of Sm(Co_{0.5}Cu_{0.1})₅ thin films[J]. Acta Materialia, 2016, 107: 49-58.
- [11] Lectard E, Allibert C H, Ballou R. Saturation magnetization and anisotropy fields in the Sm(Co_{1-x}Cu_x)₅ phases[J]. Journal of Applied Physics, 1994, 75(10): 6277-6279.
- [12] Suresh K, Gopalan R, Bhikshamaiah G, et al. Phase formation, microstructure and magnetic properties investigation in Cu and Fe substituted SmCo₅ melt-spun ribbons[J]. Journal of Alloys and Compounds, 2008, 463(1-2): 73-77.
- [13] Larson P, Mazin I I, Papaconstantopoulos D A. Effects of doping on the magnetic anisotropy energy in SmCo_{5-x}Fe_x and YCo_{5-x}Fe_x[J]. Physical Review B, 2004, 69(13): 134408.

Sample

Achievements During Doctoral/ Master Research Duration

(3) Awards

[1] I have been Awarded Chinese GovernmentScholarship (CSC)to support my doctoral degree funding for the year 2014-2019 from China Government.

[2] I have been awarded a "Cash Prize" from the International school as excellent performance in the Courses in 2014.

The format of achievements, including published academic papers, books, patents and awards, are in the same format as the reference. And the font size here is 10.5

NO NFFD (2) Fund Projects

[1] Tianjin Sci-tech Planning Projects (No. 14RCGFGX00846)

[2] Hebei Province Natural Science Foundation (No. F2015202239).

Fund projects should not be included in the achievements.

Acknowledgements

It is the last part of the dissertation or thesis.

The format of "Acknowledgements" should be in size 18, and one space row before and after that.

The content of acknowledgements is font size 12, line spacing 1.25 times.

Neither signature nor date should be shown on the bottom of your acknowledgements.